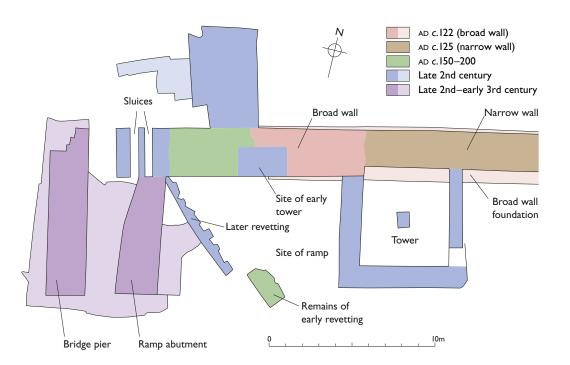
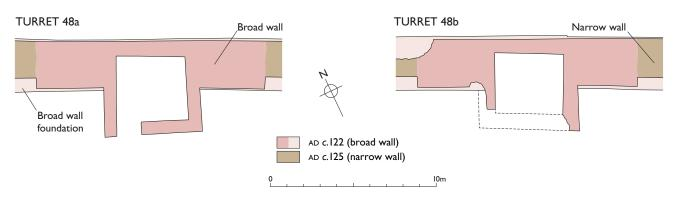
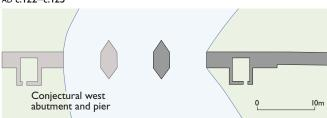
## WILLOWFORD WALL, TURRETS AND BRIDGE BRIDGE ABUTMENT



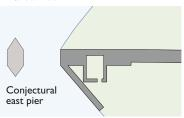


## **BRIDGE DEVELOPMENT**

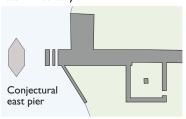
AD c.122-c.125



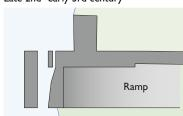
AD c. 150-200



Late 2nd century



Late 2nd-early 3rd century





This drawing is English Heritage copyright and is supplied for the purposes of private research. It may not be reproduced in any medium without the express written permission of English Heritage. February 2015